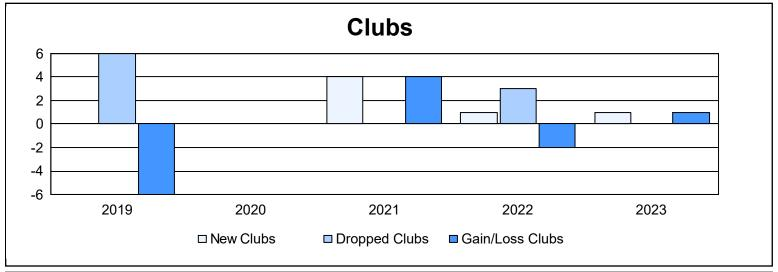
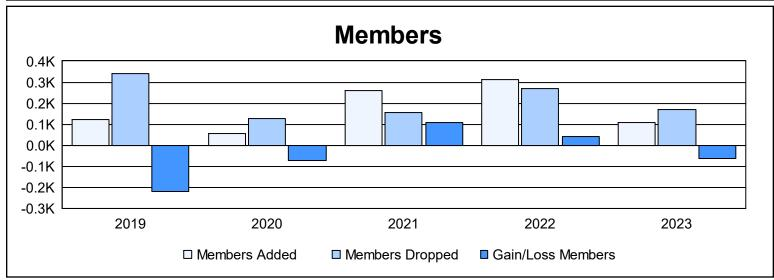
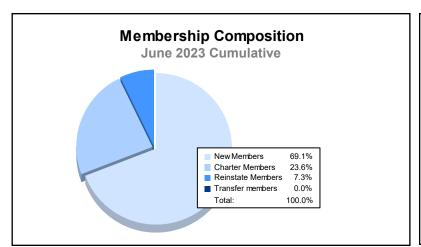
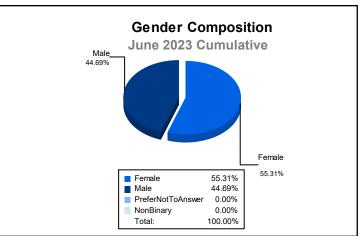
District F 1 As of June 2023 Cumulative

| Year | New Clubs | Dropped Clubs | Gain/ Loss Clubs | New Members | Charter Members | Reinstate Members | Transfer Members | Total Member Added | Total Members Dropped | Gain/ Loss Members |
|-----------|--------------|------------------|------------------------|----------------|--------------------|----------------------|---------------------|--------------------------|-----------------------------|--------------------------|
| 2018-2019 | 0 | 6 | -6 | 76 | 2 | 39 | 5 | 122 | 341 | -219 |
| 2019-2020 | 0 | 0 | 0 | 44 | 0 | 7 | 3 | 54 | 128 | -74 |
| 2020-2021 | 4 | 0 | 4 | 140 | 110 | 8 | 1 | 259 | 153 | 106 |
| 2021-2022 | 1 | 3 | -2 | 208 | 29 | 57 | 17 | 311 | 268 | 43 |
| 2022-2023 | 1 | 0 | 1 | 76 | 26 | 8 | 0 | 110 | 171 | -61 |
| Average | 1 | 2 | -1 | 109 | 33 | 24 | 5 | 171 | 212 | -41 |









MBR0065 Page 2 of 2 10/6/2023 2:51:28PM